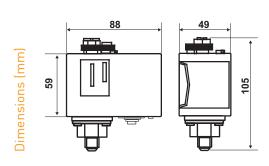
B12FN - B12GN - B12HN

Pressure switches up to 300 bar with adjustable differential

Pressure switches for control and regulation of all fluids and non-explosive gases. Suitable for compression plants, boilers, tanks, autoclaves, ventilation plants, lubrication plants and in general whenever a pressure up to 300 bar must be controlled.





	Range	Differential*	Sensitive element max. pressure	Connection	Protection degree	Availability
	bar	bar	bar	G 1/4	J	
B12FN	12 ÷ 50	6 ÷ 15	60	male	IP40	in stock
B12GN	25 ÷ 150	12 ÷ 40	180	male	IP40	in stock
B12HN	60 ÷ 300	40 ÷ 80	350	male	IP40	in stock

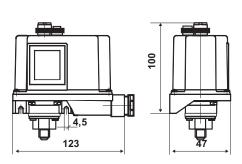
WITH BLOCKING AND MANUAL RESET

B12FMN	12 ÷ 50	6 ÷ 15	60	male	IP40	on request
B12GMN	25 ÷ 150	12 ÷ 40	180	male	IP40	on request
B12HMN	60 ÷ 300	40 ÷ 80	350	male	IP40	on request

WATERPROOF CASING EXECUTION



Dimensions (mm)



	Range	Differential*	Sensitive element max. pressure	Connection	Protection degree	Availability
	bar	bar	bar	G 1/4	· ·	
B12FNY	12 ÷ 50	6 ÷ 15	60	male	IP65	in stock
B12GNY	25 ÷ 150	12 ÷ 40	180	male	IP65	in stock
B12HNY	60 ÷ 300	40 ÷ 80	350	male	IP65	in stock

¹ Bar = 100Kpa *The differential must be deducted from the range value.

ELECTRICAL FEATURES

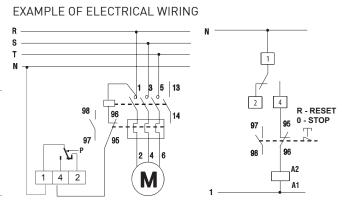
Snap action SPDT microswitch, contacts in AgCdO.



Nominal insulation tension Ui 415V~ Continuous duty nominal current Ith 16A

Operating nominal current le 220V- 380/415V~ Resistive load AC-1 - 16A

Inductive load AC-3 - 6A Continuous current DC-13 0,2A -



HOMOLOGATION AND STANDARDS

Complies with EN 60947-1 and 60947-5-1 standards.

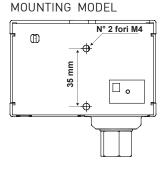
C € 0497

INSTALLATION

Direct installation on the pipe.

If these devices are used as control pressostats (pressure lack), verify that maximum pressure does not exceed maximum supported sensitive element pressure.

Possibility of mounting on metallic clamp, exept for the waterproof casing versions.



OPERATION

When pressure increases: 1-2 opens, 1-4 closes.

In case of fluid temperatures higher than the maximum allowed, connect the pressure switch to the pipe by inserting a metallic spiral between the pressure switch and the pipe to facilitate heat dispersion.

In the pressure switch with blocking and manual reset at maximum pressure, the reset takes place when the pressure is below the value set on differential.

FEATURES

Piston sensitive element, brass connection.

Metallic frame.

Cover in shockproof thermoplastic material.

Output connections with PVC cable gland.

Adjustable differential.

Male connection G 1/4.

Maximum temperature of the controlled fluid: 80°C.

Pressure switch body admissible temperature: 60°C.

Storage and transport temperature: -35 ÷ 60°C.

Unit weight: 0,47 Kg B12FN-B12GN.

Unit weight: 0,46 Kg B12HN.

ACCESSORIES



303298LA

G1/2 cable gland in V0 self-extinguishing, shockproof thermoplastic material for output connections.



2593367

Protection casing IP44.